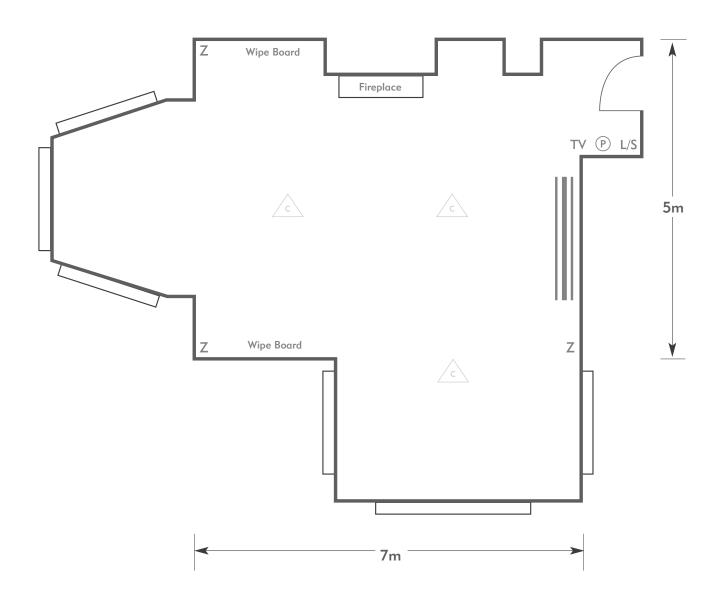
### Hitchin Room





#### KEY:

**Z** = 13 Amp Sockets

**32A** = 32 AMP Single Phase

(P) = Phone Point

= ISDN line

TV = T. V. Socket

L/S = Light Switch

C L = Chandelier / Ceiling light

= Screen

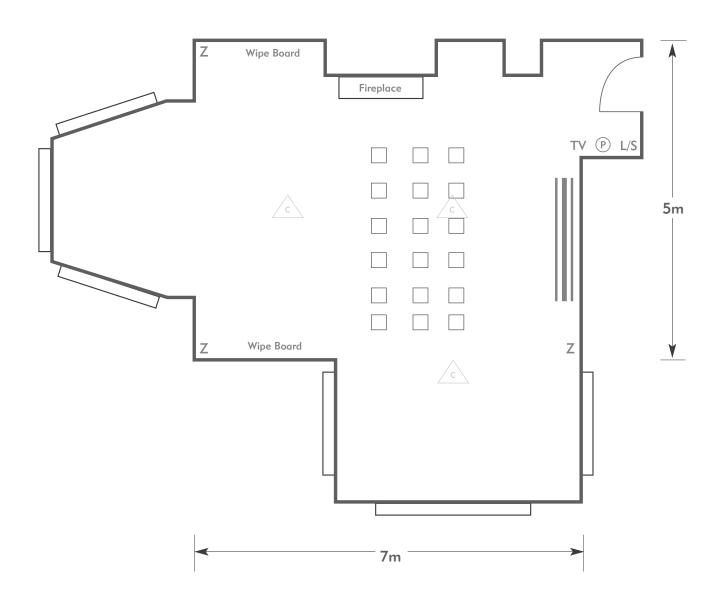
A/C = Heating / Aircon

Diagrams are not to scale, layouts are representative.

### Hitchin Room

Room plan: Theatre Capacity: 18 people





KEY:

**Z** = 13 Amp Sockets

32A = 32 AMP Single Phase

(P) = Phone Point

= ISDN line

TV = T. V. Socket

L/S = Light Switch

C L = Chandelier / Ceiling light

= Screen

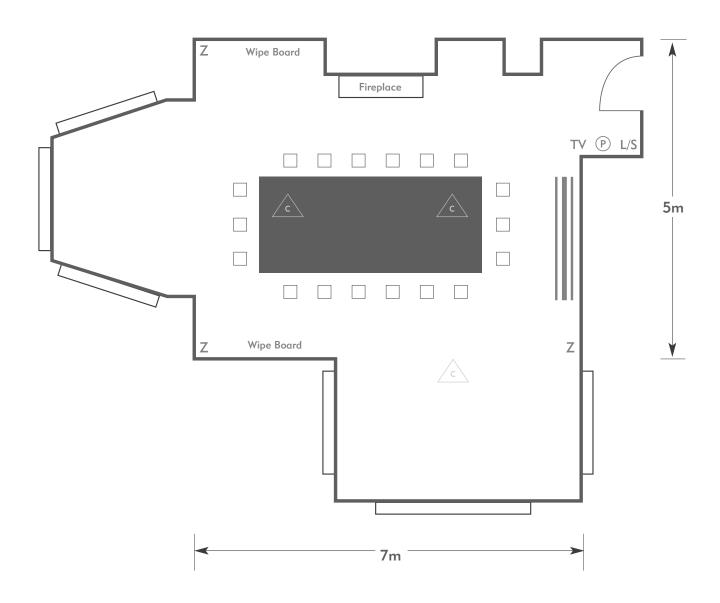
A/C = Heating / Aircon

Diagrams are not to scale, layouts are representative.

### Hitchin Room

Room plan: Boardroom Capacity: 18 people





#### KEY:

Z = 13 Amp Sockets

32A = 32 AMP Single Phase

(P) = Phone Point

I = ISDN line

TV = T. V. Socket

L/S = Light Switch

C L = Chandelier / Ceiling light

= Screen

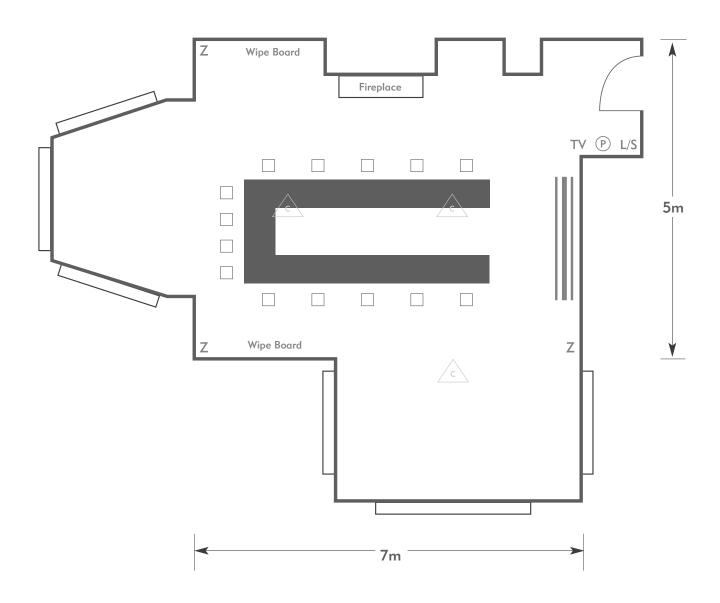
A/C = Heating / Aircon

Diagrams are not to scale, layouts are representative.

### Hitchin Room

Room plan: U-shape Capacity: 14 people





#### KEY:

Z = 13 Amp Sockets

32A = 32 AMP Single Phase

(P) = Phone Point

= ISDN line

TV = T. V. Socket

L/S = Light Switch

C L = Chandelier / Ceiling light

= Screen

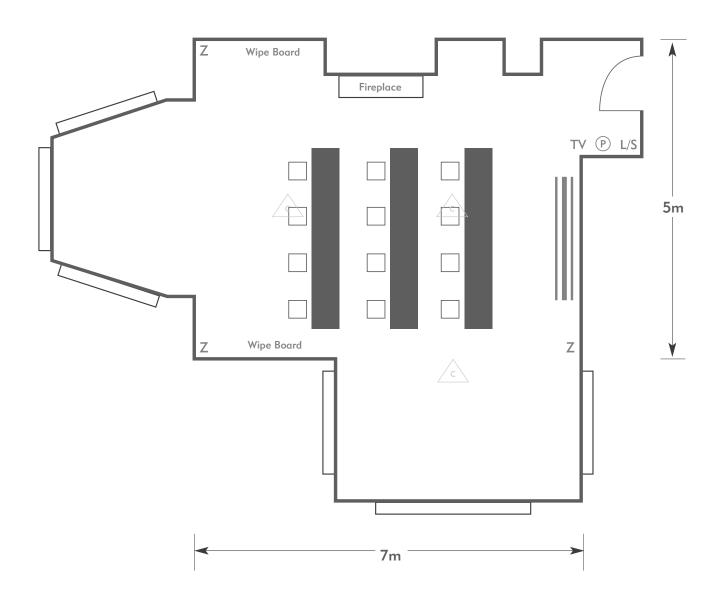
A/C = Heating / Aircon

Diagrams are not to scale, layouts are representative.

### Hitchin Room

Room plan: Classroom Capacity: 12 people





#### KEY:

Z = 13 Amp Sockets

32A = 32 AMP Single Phase

(P) = Phone Point

= ISDN line

TV = T. V. Socket

L/S = Light Switch

C L = Chandelier / Ceiling light

= Screen

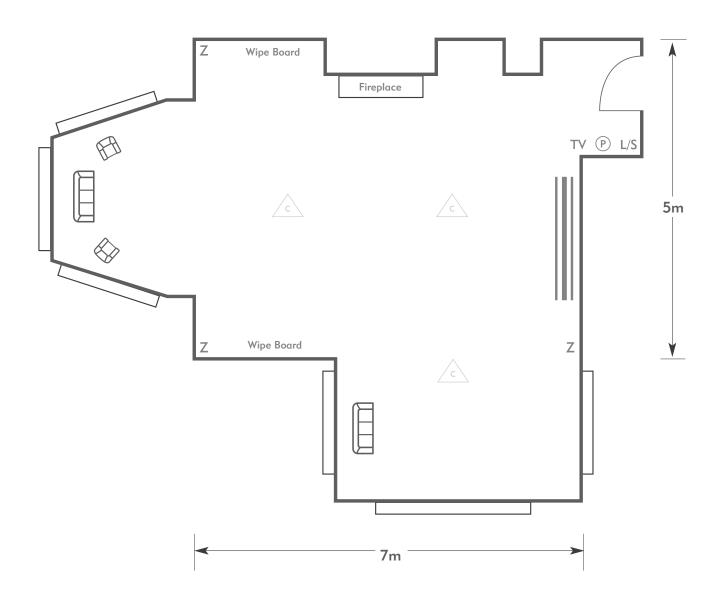
A/C = Heating / Aircon

Diagrams are not to scale, layouts are representative.

### Hitchin Room

Room plan: Informal Capacity: 20 people





KEY:

**Z** = 13 Amp Sockets

32A = 32 AMP Single Phase

(P) = Phone Point

= ISDN line

TV = T. V. Socket

L/S = Light Switch

C L = Chandelier / Ceiling light

= Screen

A/C = Heating / Aircon

Diagrams are not to scale, layouts are representative.